Promet na autocestama u nadležnosti HAC-a u mjesecu LISTOPADU 2010. godine

Autocesta		OSTVARENI PROMET					Usporedba 2010./2009.		
oznaka	duljina u km	broj motocikala	broj lakih vozila	broj teških vozila	**ukupno 2009.**	**ukupno 2010.**	°PMDP 2009.	°PMDP 2010.	porast '10./'09.
*A1	390,1	**337**	**199.025**	**25.632**	**214.644**	**224.994**	**6.924**	**7.258**	**104,82**
A3	306,4	**387**	**445.294**	**93.738**	**533.541**	**539.419**	**17.211**	**17.401**	**101,10**
A4	96,4	**632**	**253.480**	**48.740**	**334.955**	**302.852**	**10.805**	**9.769**	**90,42**
A5	53,6	**37**	**69.137**	**12.523**	**92.101**	**81.697**	**2.971**	**2.635**	**88,70**
A11	9,0	**3.333**	**48.018**	**6.272**	**41.199**	**57.623**	**1.329**	**1.859**	**139,87**

Udio vozila po kategorijama			
oznaka	laka vozila (%)	teška vozila (%)	motocikli (%)
***A1**	88,46	11,39	0,15
A3	82,55	17,38	0,07
A4	83,70	16,09	0,21
A5	84,63	15,33	0,04
A11	83,34	10,88	5,78

A1

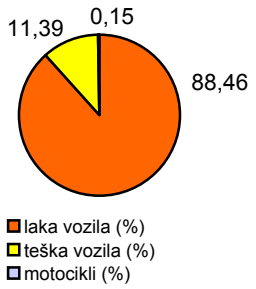

A3

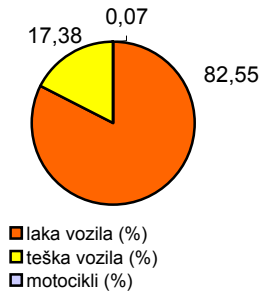

A4

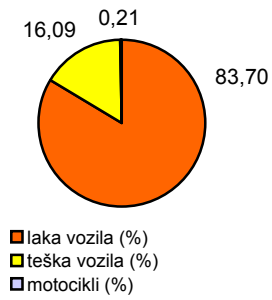

A5

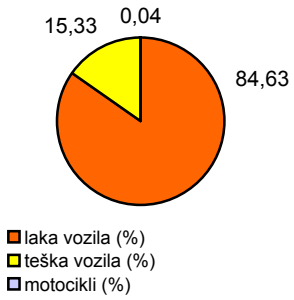

A11

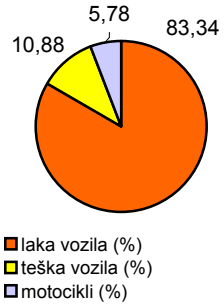

Udio **lakih vozila** na svim autocestama (%)

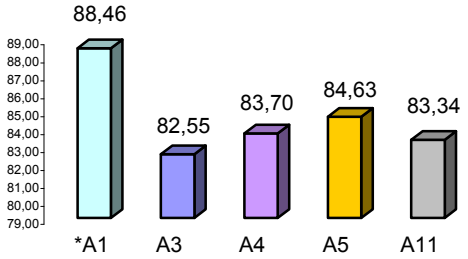

Udio **teških vozila** na svim autocestama (%)

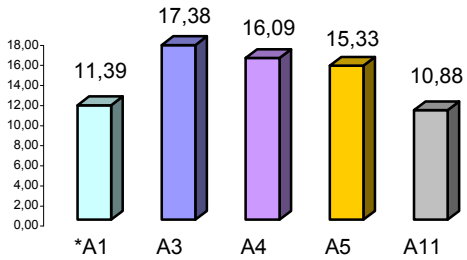

Udio **motocikala** na svim autocestama (%)

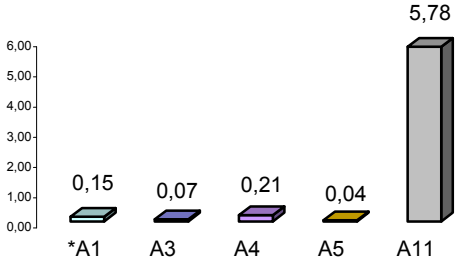

* A1 od čvora Bosiljevo II - čvora Ravča

° PMDP - prosječni mjesečni dnevni promet

laka vozila - osobna vozila, osobna vozila s prikolicom, kombiji; teška vozila - kamioni, kamioni s prikolicom, tegljači, autobusi